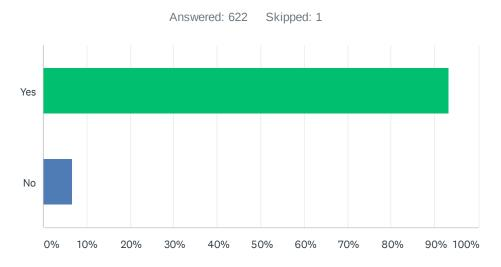
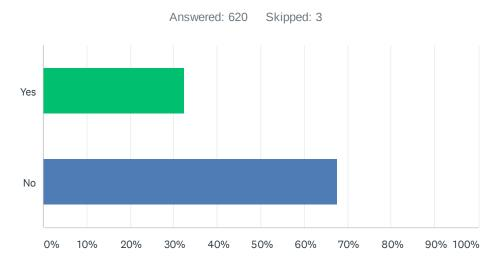
Q1 Are you aware that Hednesford has a Community Centre?



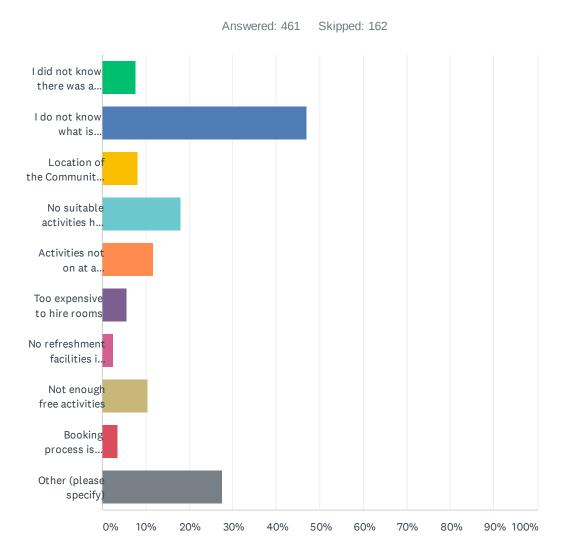
ANSWER CHOICES	RESPONSES	
Yes	93.41% 58	81
No	6.59%	41
TOTAL	62	22

Q2 Are you a regular user of Pye Green Community Centre?



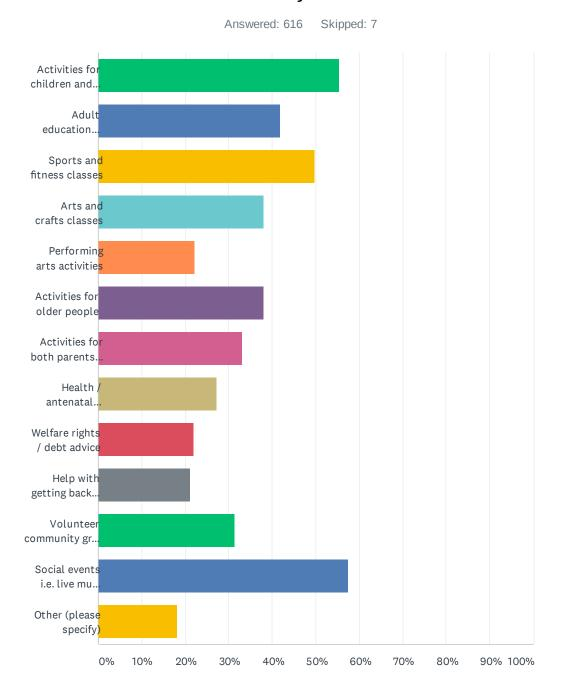
ANSWER CHOICES	RESPONSES	
Yes	32.42%	201
No	67.58%	419
TOTAL		620

Q3 If no, please tick the reasons why you do not use the Community Centre?



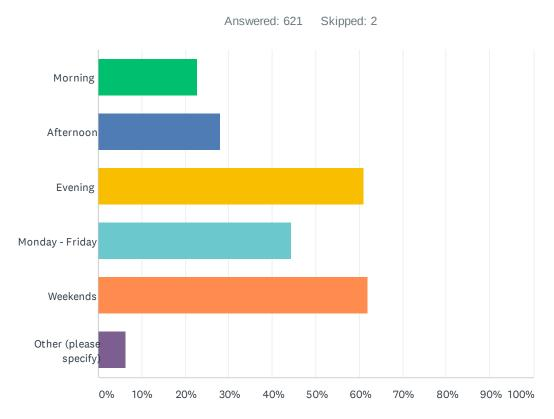
ANSWER CHOICES	RESPONSES	
I did not know there was a Community Centre in Hednesford	7.81%	36
I do not know what is happening locally	47.07%	217
Location of the Community Centre	8.24%	38
No suitable activities held at the Community Centre	18.00%	83
Activities not on at a suitable time	11.71%	54
Too expensive to hire rooms	5.64%	26
No refreshment facilities i.e. vending machines	2.60%	12
Not enough free activities	10.41%	48
Booking process is complicated or unclear	3.47%	16
Other (please specify)	27.55%	127
Total Respondents: 461		

Q4 Which services and activities would you like to see available at the Community Centre?



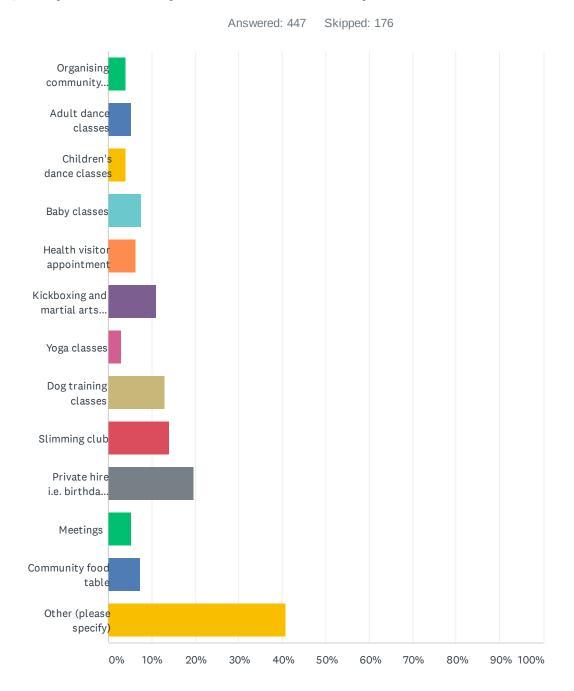
ANSWER CHOICES	RESPONSE	S
Activities for children and young people	55.52%	342
Adult education classes	41.88%	258
Sports and fitness classes	49.84%	307
Arts and crafts classes	37.99%	234
Performing arts activities	22.08%	136
Activities for older people	38.15%	235
Activities for both parents and pre-school children	32.95%	203
Health / antenatal classes	27.27%	168
Welfare rights / debt advice	21.92%	135
Help with getting back into work	21.10%	130
Volunteer community group activities i.e. Chase Lighthouse Community Food Table	31.33%	193
Social events i.e. live music and comedy nights	57.47%	354
Other (please specify)	18.18%	112
Total Respondents: 616		

Q5 What time of the day and week would you prefer to access services at the Community Centre?



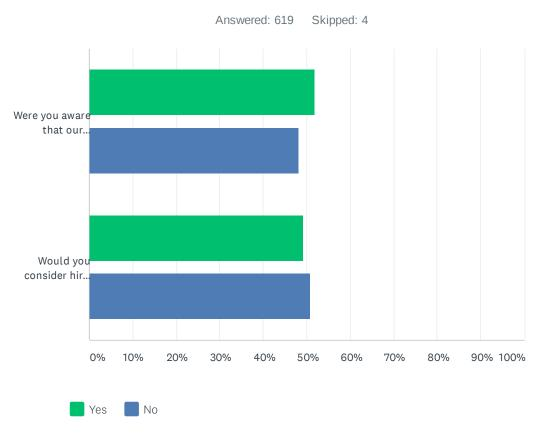
ANSWER CHOICES	RESPONSES	
Morning	22.71%	141
Afternoon	28.02%	174
Evening	61.19%	380
Monday - Friday	44.44%	276
Weekends	61.84%	384
Other (please specify)	6.28%	39
Total Respondents: 621		

Q6 If you currently use the Community Centre, what is this for?



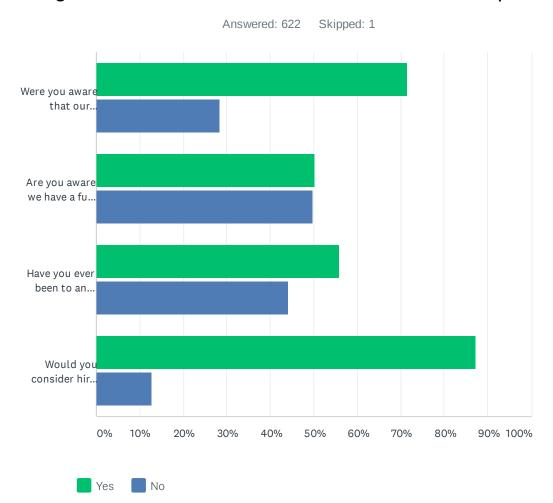
ANSWER CHOICES	RESPONSES	
Organising community events	4.03%	18
Adult dance classes	5.15%	23
Children's dance classes	4.03%	18
Baby classes	7.61%	34
Health visitor appointment	6.26%	28
Kickboxing and martial arts classes	11.19%	50
Yoga classes	2.91%	13
Dog training classes	12.98%	58
Slimming club	14.09%	63
Private hire i.e. birthday celebration	19.69%	88
Meetings	5.15%	23
Community food table	7.38%	33
Other (please specify)	40.72%	182
Total Respondents: 447		

Q7 The Centre's meeting rooms can be hired for business and board meetings as well as training



	YES	NO	TOTAL	WEIGHTED AVERAGE
Were you aware that our meetings rooms can be hired	51.78% 320	48.22% 298	618	1.48
Would you consider hiring a meeting room in the future	49.07% 290	50.93% 301	591	1.51

Q8 Our larger function room can be hired for events and private parties

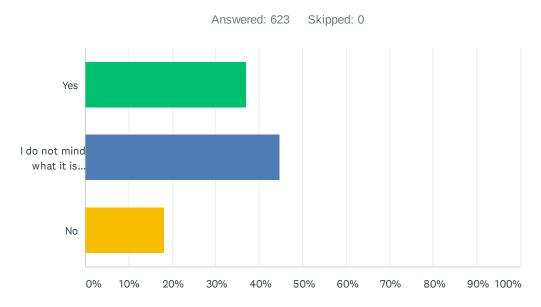


	YES	NO	TOTAL	WEIGHTED AVERAGE
Were you aware that our function room can be hired for parties	71.45% 443	28.55% 177	620	1.29
Are you aware we have a fully licensed bar to hire	50.24% 310	49.76% 307	617	1.50
Have you ever been to an event at the Community Centre	55.88% 347	44.12% 274	621	1.44
Would you consider hiring the function room / hall in the future	87.19% 531	12.81% 78	609	1.13

Q9 What other events would interest you at the Community Centre?

Answered: 354 Skipped: 269

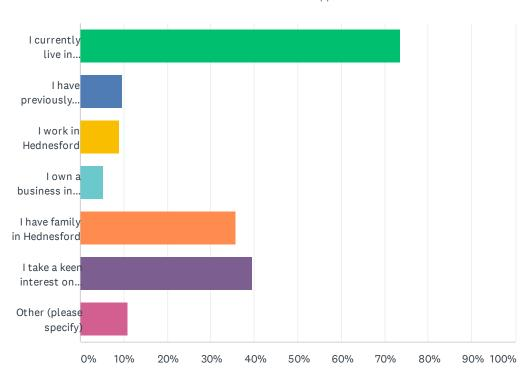
Q10 Do you feel that a change in the Community Centre's name from Pye Green Community Centre to Hednesford Community Centre would make it easier for resident's to identify with it as their Community Centre?



ANSWER CHOICES	RESPONSES	
Yes	37.08%	231
I do not mind what it is called	44.78%	279
No	18.14%	113
TOTAL		623

Q11 Please tell us a bit about you



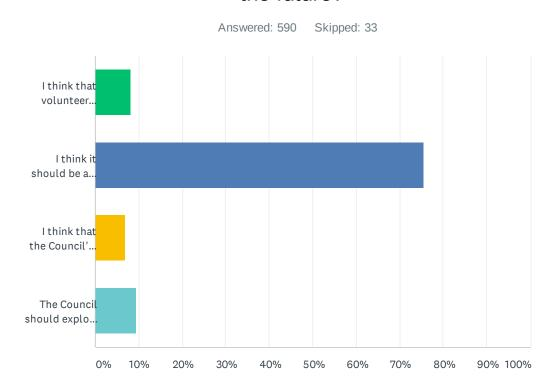


ANSWER CHOICES	RESPONSES	
I currently live in Hednesford	73.59%	457
I have previously lived in Hednesford	9.66%	60
I work in Hednesford	9.02%	56
I own a business in Hednesford	5.31%	33
I have family in Hednesford	35.75%	222
I take a keen interest on what is going on in Hednesford	39.61%	246
Other (please specify)	10.79%	67
Total Respondents: 621		

Q12 If you are currently a resident in Hednesford, how long have you lived here?

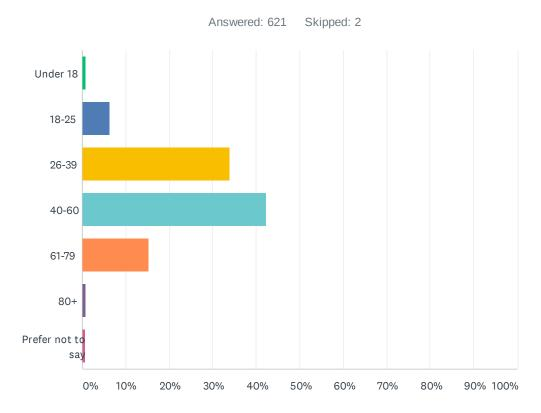
Answered: 520 Skipped: 103

Q13 Cannock Chase District Council pay Hednesford Town Council a Precept, this is a small portion of your Council tax bill which is allocated to Hednesford Town Council to enable us to make beneficial changes and run town centre events. Current Hednesford Town Councillors inherited the running of the Community Centre, the running costs of which comprise of: 22% from the Precept = £44,000 Income from regular hirers = £40,000 Council reserves = £10,000 The Council are actively looking to increase the income of the Centre from private hire. The average household (Council tax Band D property) pays £7.77 per year / 15 pence per week towards the Community Centre. The remainder is made up from private hire of the Centre for activities listed in question 6, plus private functions. What would you like to see happen to the Community Centre in the future?



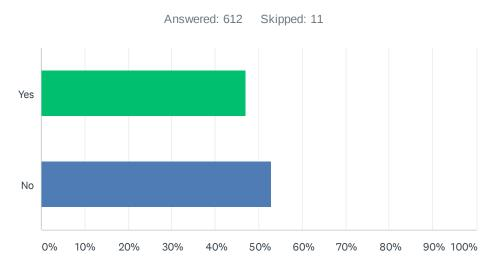
ANSWER CHOICES	RESPON	NSES
I think that volunteer community groups should have more use of the Community Centre, giving less time to private hirers. The increased cost could be met by either an increase in the Council tax paid by residents or by reducing spend in other areas	8.14%	48
I think it should be a mixture of community and private hire and I am happy with the current Council tax subsidy	75.42%	445
I think that the Council's subsidy of the Community Centre is too high and this should be reduced by concentrating more on private hire	6.95%	41
The Council should explore outsourcing the running of the Community Centre to a separate organisation on the Council's behalf. They should run it for the benefit of all community groups and still allow private hire that contribute to the community	9.49%	56
TOTAL		590

Q14 Which age group are you in?



ANSWER CHOICES	RESPONSES	
Under 18	0.81%	5
18-25	6.28%	39
26-39	33.82%	210
40-60	42.35%	263
61-79	15.30%	95
80+	0.81%	5
Prefer not to say	0.64%	4
TOTAL		621

Q15 Are you happy for the Council to contact you to discuss your responses to this survey?



ANSWER CHOICES	RESPONSES	
Yes	47.06%	288
No	52.94%	324
TOTAL		612

Q16 Your details

Answered: 527 Skipped: 96

ANSWER CHOICES	RESPONSES	
Name	96.77%	510
House / flat number	88.24%	465
Street name	91.27%	481
Post code	91.65%	483
Email address	87.86%	463
How did you find out about this survey	92.41%	487